

3-WAY THERMOSTATIC SHOWER SYSTEM

SET.MX.320.810

Components Included

- **VE.320** Thermostatic valve with integrated 3-way diverter
- TM.MX.320 Trim for 3-way thermostatic valve
- SH.12.1010 10" Shower head
- WA.12.16 16" Wall mount shower arm with $\frac{1}{2}$ " female NPT connection
- **BH.12.03** 27" Sliding shower bar with hose and 3 function hand shower
- **EC.12.01** Round brass elbow connector with $\frac{1}{2}$ " female NPT connection
- EJ.02.01 Round exposed body jets x3

Available Handles







Moon (1) Crescent (2) Cross (3)

* Available handle selection only for the diverter and volume control handle

Available Finishes

- Chrome (CC)
- Matte black (MB)
- Brushed gold (BG)

(Model Pictured: Chrome)

Optional Accent Colours



Accent code for complete set:

MRC14.XX - for moon handles

MRC15.XX - for crescent/cross handles



Codes / Standards

- Uniform Plumbing Code (UPC®)
- ASME A112.18.1/CSA B125.1
- ASSE 1016

Warranty



3-WAY THERMOSTATIC TRIM

TM.MX.320

Description

- TM.MX.320 ½" Trim for 3-way thermostatic valve
- 4 positions

Flow Rate

■ 6.1 gpm | 23 lpm | 60 psi

Available Handles







Moon (1) Crescent (2) Cross (3)

*Available handle selection only for diverter and volume control handle

Available Finishes

- Chrome (CC)
- Matte black (MB)
- Brushed gold (BG)

(Model pictured: Chrome)

Optional Accent Colours



Insert size: Ø 60.8 mm

Code: MRC07.XX - for moon handles

MRC12.XX - for crescent/cross handles

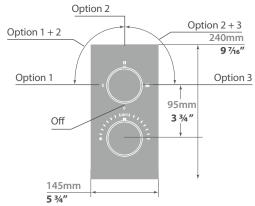
Codes / Standards

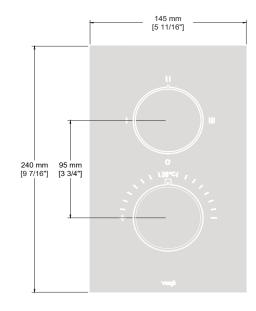
- Uniform Plumbing Code (UPC®)
- ASME A112.18.1/CSA B125.1

Warranty













3-WAY THERMOSTATIC VALVE

VE.320

Description

- Valve with thermostatic cartridge and 3-way diverter
- ½" Male NPT connections

Flow Rate

■ 6.1 gpm | 23 lpm | 60 psi

Cartridge

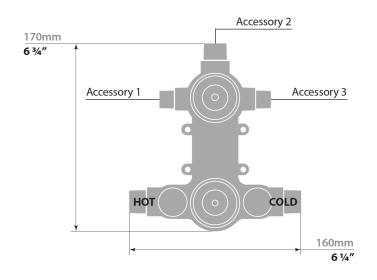
- CE.1401.TT cartridge
- CE.1408.DR diverter

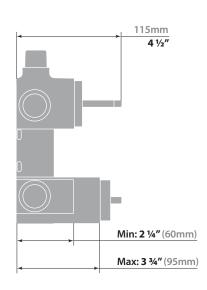
Codes / Standards

- Uniform Plumbing Code (UPC®)
- ASME A112.18.1/CSA B125.1
- ASSE 1016

Warranty









MOND 16" WALL ARM

WA.12.16

Description

■ 16" Wall mount shower arm with ½" female NPT connection

Available Finishes


- Chrome (CC)
- Matte black (MB)
- Brushed gold (BG)

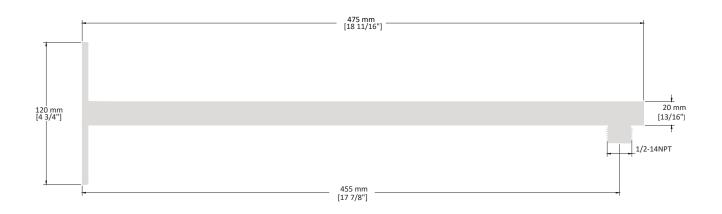
(Model pictured: Chrome)

Codes / Standards

- Uniform Plumbing Code (UPC®)
- ASME A112.18.1/CSA B125.1

Warranty







10" ROUND SHOWER HEAD

SH.12.1010

Description

- 10" round showerhead
- Anti-limestone technology

Flow Rate

■ 2.0 gpm | 7.6 lpm | 60 psi

Available Finishes

- Chrome (CC)
- Matte black (MB)
- Brushed gold (BG)

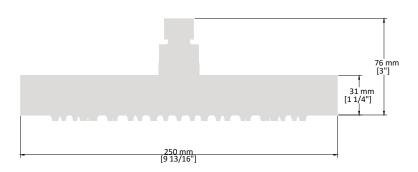
(Model pictured: Chrome)

Codes / Standards

- Uniform Plumbing Code (UPC®)
- ASME A112.18.1/CSA B125.1

Warranty







SLIDING SHOWER BAR WITH HANDSHOWER

BH.12.03

Description

- 26 ¹³/₁₆" Brass sliding shower bar
- HE.150 29" Hose
- HS.03.03 3-function hand shower

Flow Rate

■ 2 gpm | 7.6 lpm | 60 psi

Available Finishes

- Chrome (CC)
- Matte black (MB)
- Brushed gold (BG)

(Model pictured: Chrome)

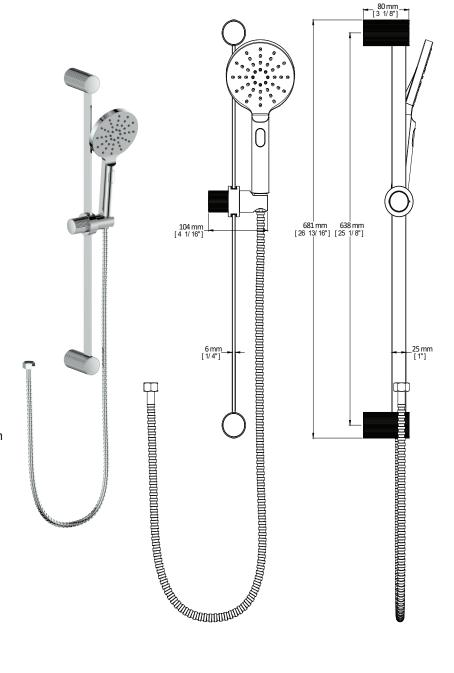
Optional Accent Colours



Insert sizes: 2 pcs Ø 37.8 mm, 1pc Ø 31.8 mm

Code: MRC13.XX

Warranty





MOND ROUND WALL SUPPLY ELBOW

EC.12.01

Description

■ Round brass elbow connector with ½" female NPT connection

Available Finishes

- Chrome (CC)
- Matte black (MB)
- Brushed gold (BG)

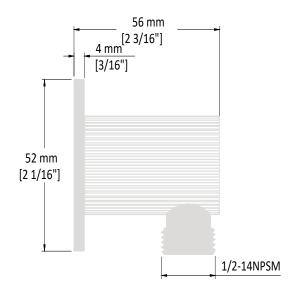
(Model pictured: Chrome)

Codes / Standards

- Uniform Plumbing Code (UPC®)
- ASME A112.18.1/CSA B125.1

Warranty







ROUND EXPOSED BODY JET

EJ.02.01

Description

■ Exposed body jet with ½" female NPT connection

Flow Rate

■ 1.9 gpm / 7.4 lpm / 60 psi

Available Finishes

- Chrome (CC)
- Matte black (MB)
- Brushed nickel (BN)
- Polished nickel (PN)
- Brushed gold (BG)

(Model pictured: Chrome)

Codes / Standards

- Uniform Plumbing Code (UPC®)
- ASME A112.18.1/CSA B125.1

Warranty

