Model Name: 3/4" HIGH FLOW THERMOSTATIC VALVE WITH 3 INTEGRATED VOLUME CONTROLS Model No:VE.350

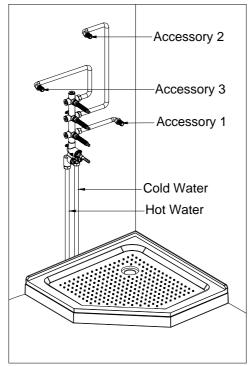


Pure Quality. Pure Design.

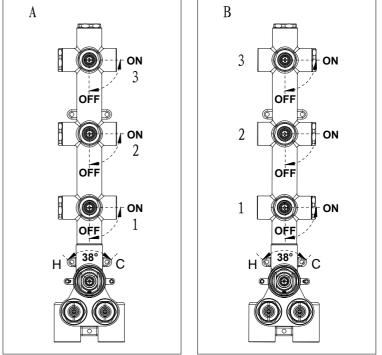
Before you begin:

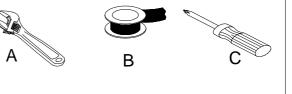
- Please take note of different standards and regulations that are dictated by your local plumbing codes. This product is certified in accordance with North American building codes.
- We insist that you use services of a professional plumber with experience in the installation of similar fixtures.
- Ensure that the piping system is well secured to prevent rattling, vibration and banging noises caused by a water hammer. We also recommend that you use water hammer arrestors.
- Ensure that the interior of the water pipes is clean from debris, sand, solder and any other residue.
- Always remove cartridges and other valve components before welding. Purge the water supply system for around 30 seconds, and then carefully reinstall the cartridges.

Sample Waterway diagram:



Valve Operating Diagram:





Tools and equipment you will need:

Е

F





