# INSTRUCTIONS TO ELEVATE YOUR SPACE

vogt



Pure Quality. Pure Design.

### **TABLE OF CONTENTS**

PRODUCT	PAGE
· SINGLE HOLE KITCHEN FAUCET WITH SPRAY	3
· SINGLE HOLE KITCHEN FAUCET WITHOUT SPRAY	16
· BRIDGE FAUCET WITH SPRAY	22

### Before you begin:

- Please take note of different standards and regulations that are dictated by your local plumbing codes. This product is certified in accordance with North American building codes.
- We insist that you use the services of a professional plumber with experience in the installation of similar fixtures.
- Ensure that the piping system is well secured to prevent rattling, vibration and banging noises caused by a water hammer. We also recommend that you use water hammer arrestors.
- Remove the cartridge and purge the water supply system for around 30 seconds. Then carefully reinstall the cartridge.
- After installation check and ensure that there are no leaks.

### **Kitchen Faucets**

\*\*\*\*\*\*\*

## Tools and equipment You will need:

### Estimated assembly time







### Reference



Hot water



Cold water



Grease

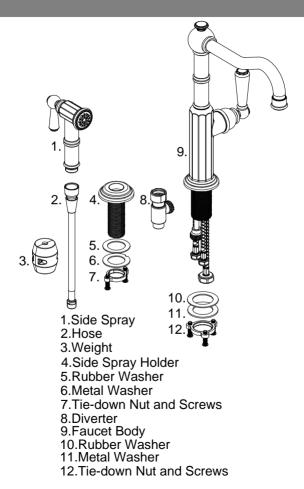


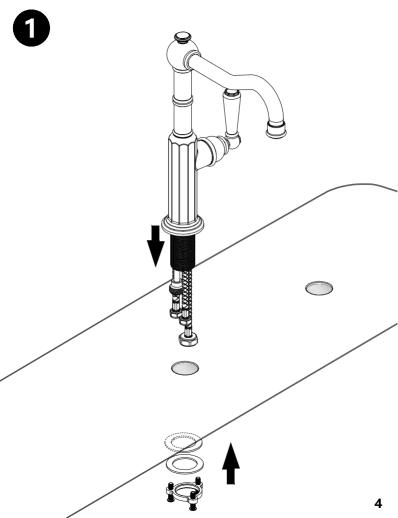
Warning

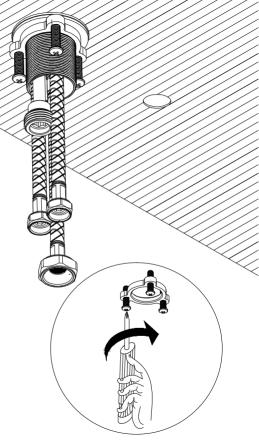


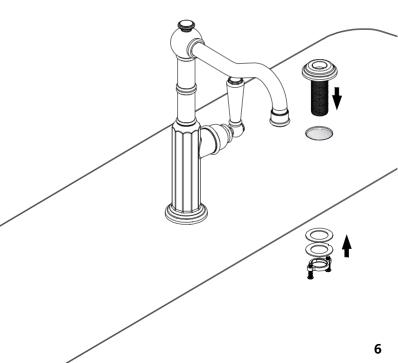
☐ Sealant tape

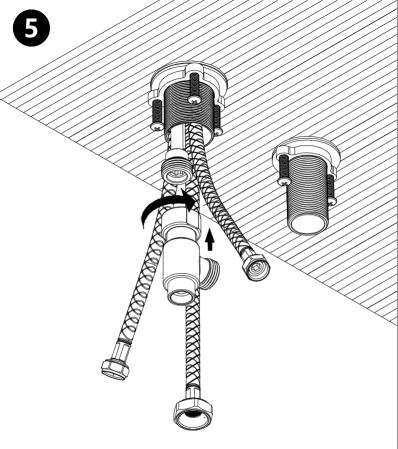
### SINGLE HOLE KITCHEN FAUCET WITH SPRAY

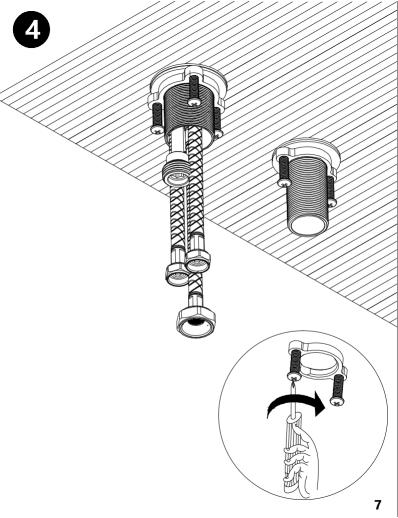


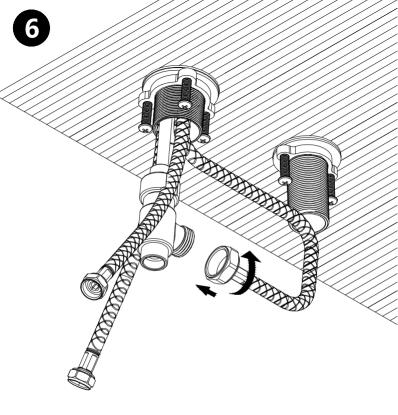


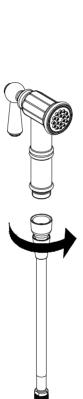


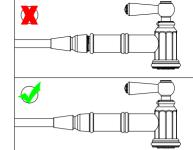


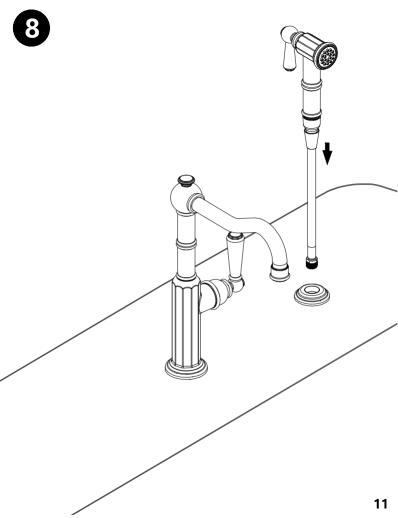


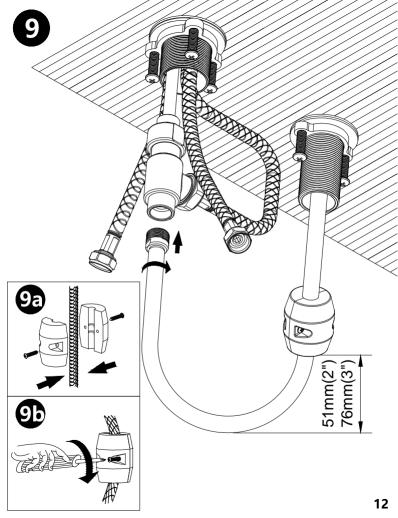


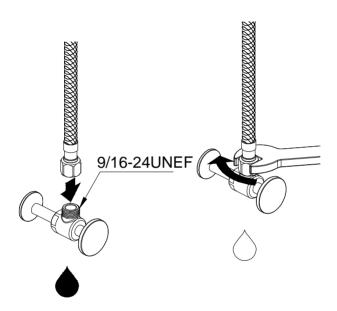




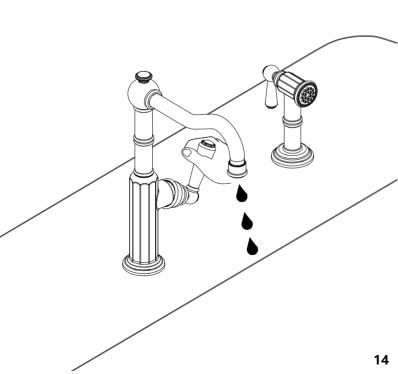


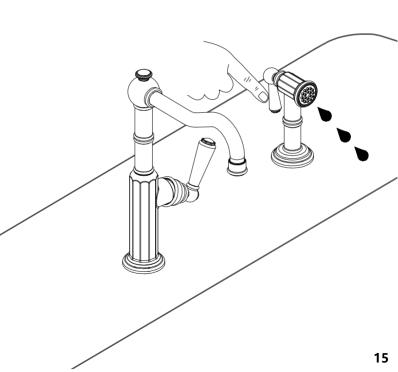




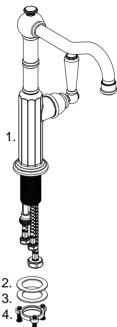




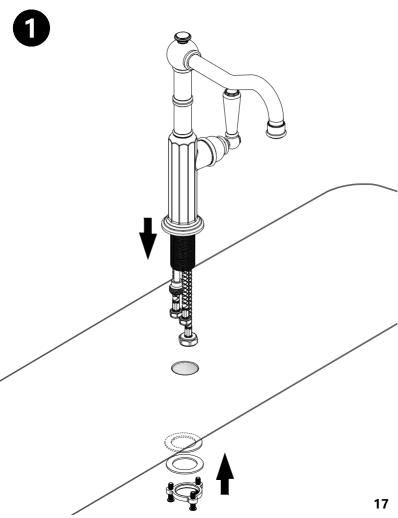


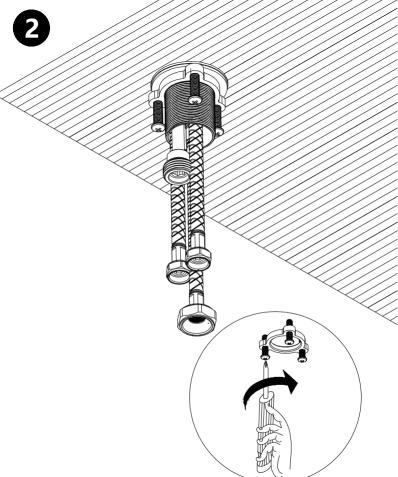


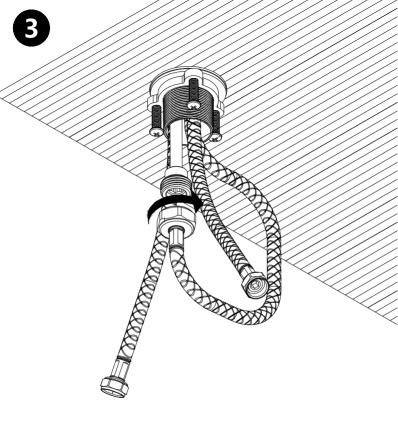
### SINGLE HOLE KITCHEN FAUCET WITHOUT SPRAY

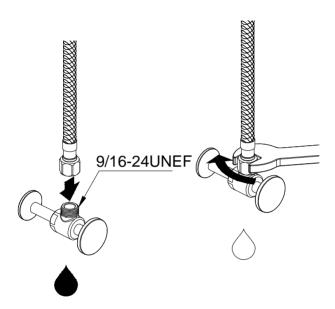


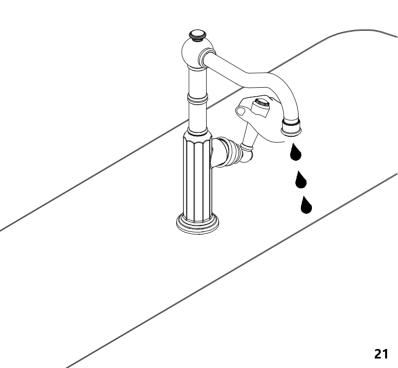
- 1.Faucet Body 2.Rubber Washer
- 3.Metal Washer
- 4. Tie-down Nut and Screws



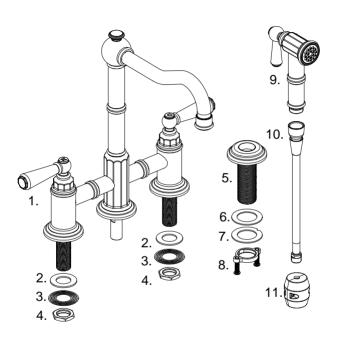






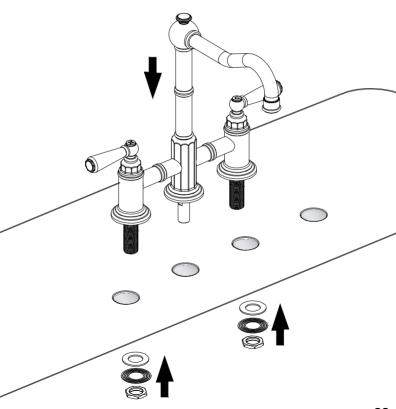


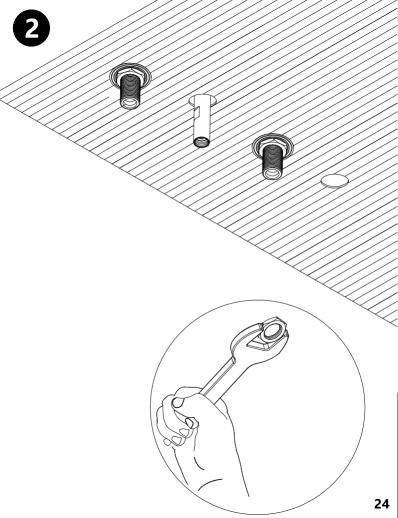
### **BRIDGE FAUCET WITH SPRAY**

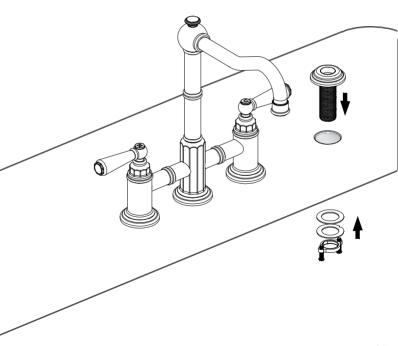


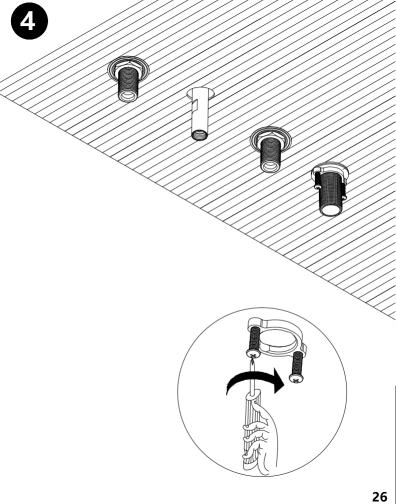
- 1.Faucet Body
- 2. Rubber Washer
- 3.Metal Washer
- 4.Nut
- 5. Side Spray Holder
- 6.Rubber Washer

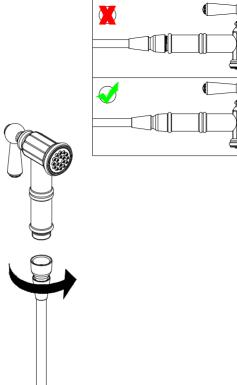
- 7.Metal Washer
- 8.Tie down Nut 9.Side Spray
- 10.Hose
- 11.Weight



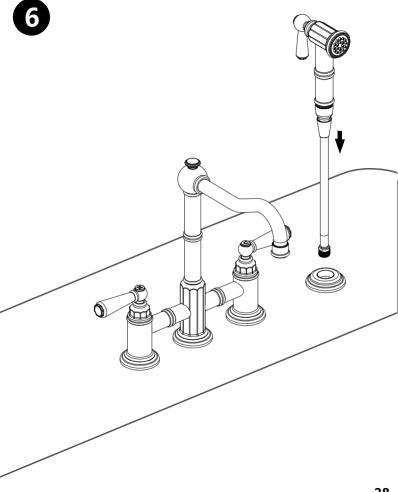


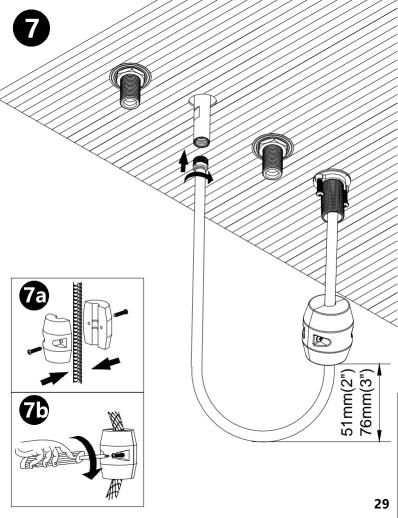


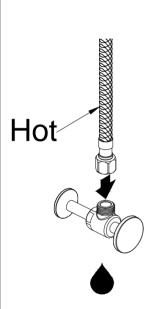


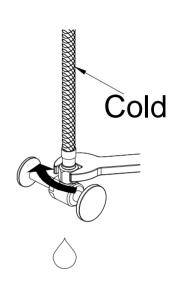


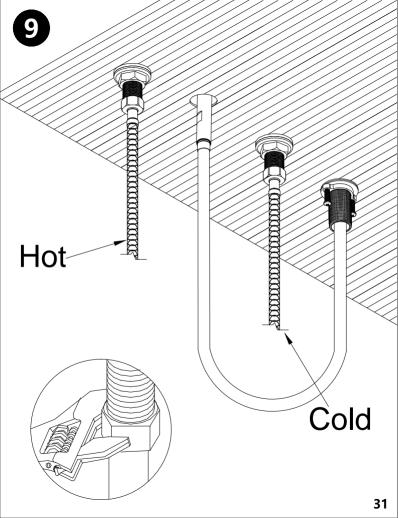




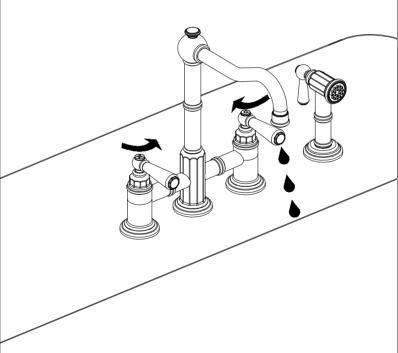


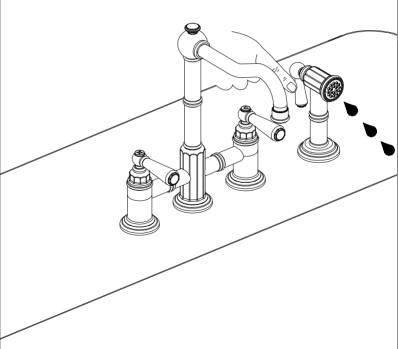












# **Notes**

### Maintaining Your Vogt Finish No matter which finish you select, here are a few simple steps to keep your Vogt kitchen and bath fixtures looking beautiful for years:

- Daily:wipe the fixture dry with a soft cloth after each use this is the single most important care you can give any finish!
- Occasionally: use a mild clear liquid soap with a neutral PH balance and water to gently clean your faucet. Do not use any abrasive chemicals
- When necessary: a 50/50 solution of vinegar and water can be applied to remove hard water deposits. Do not soak the product in the solution. Vinegar is a mild acid which will harm the finish with prolonged contact. Premix in squirt bottle, spray clean/rinse/wipe dry. Use a soft brush to break-up mineral deposits.
- Avoid all cleaning products that contain ammonia, bleach and alcohol. They may damage
  the finish. Use clear liquid soap with a neutral PH balance.

### WARRANTY

VOGT offers Limited Lifetime Warranty against defects in workmanship and materials under normal residential use, care and maintenance to the original owner-purchaser with proof of purchase from an authorized VOGT dealer. The only acceptable proof of purchase is the original dated sales receipt. This warranty extends to the original owner and is not transferable to a subsequent owner of the residence where products are installed.

Subject to the Warranty Service provision below, if the original owner reports the product to **VOGT** or authorized **VOGT** dealer, within the warranty period, as being defective, **VOGT** will provide replacement parts free of charge or will replace the product (with a product of equal value) at the location of the purchase at the option of **VOGT**. **VOGT** reserves the right to inspect the product reported to be defective prior to any action. Replacement cost excludes transportation/shipping fees and any labour costs for the removal or reinstallation of the product, and as such, it is the responsibility of the owner-purchaser to provide access to the product and cover any related cost.

### Limitations:

This warranty shall not apply to instances of incorrect operating procedures, breakages or damages caused by fault through improper handling, installation, carelessness, abuse, misuse, misapplication, commercial application, improper maintenance/cleaning or alteration of the product, scratches due to use, normal wear and tear, as well as chemical or natural corrosion, accident, fire, flood, an act of God, or any other casualty. Avoid abrasive cleaners, steel wools, and harsh chemicals as these will scratch, corrode and damage the product, and void this warranty. Warranty does not cover outdoor use.

The owner of the product covered by the present warranty is entirely responsible for its proper installation and any applicable plumbing or electrical wiring. VOGT neither installs nor supervises the installation nor hires a contractor for this purpose; consequently, VOGT cannot be held responsible for any default, breakage, or damages caused thereby or resulting thereof, either directly or indirectly.

This warranty does not apply to products that have not been installed or operated in accordance with instructions supplied by **VOGT** and all applicable rules, regulations, and legislation pertaining to such installations. This warranty does not apply unless **VOGT** product is installed by a certified master plumber. **VOGT** strongly recommends that such licensed professionals have experience in the installation of similar bathroom and kitchen products.

VOGT warranty obligation shall be discharged upon tender of replacement or repair. The customer's refusal to accept the tender terminates VOGT warranty obligations. In any case, VOGT cannot be held liable for any amount over and above the purchase price paid for the product by the owner, contractor, or builder.

### Disclaimer:

Neither the distributor, nor authorized **VOGT** dealer, nor any other person has been authorized to make any affirmation, representation, or warranty other than those contained in this warranty.

**VOGT** reserves the right to modify this warranty at any time, it being understood that such modifications will not alter the warrant conditions applicable at the time of sale of the products in question.

### **Warranty Service:**

To obtain warranty service, please call toll free at 1.888.215.8648 ext. 500 or email us at service@vogtindustries.com.

Proof of purchase, product information and a description of the issue must be included in all claims.



vogtindustries.com