

## **ANTAU** 3-WAY PRESSURE BALANCED SHOWER TRIM

TM.AU.310.310.CC

#### Components Included

- TM.AU.310.CC Trim for 3-way pressure balanced valve
- SH.04.0812.CC 8" x 12" rectangular stainless steel shower head
- WA.01.16.CC 16" wall mount shower arm with 1/2" female NPT connection
- BH.04.03.CC 27½" sliding shower bar with hose and 4-function hand shower (HS.04.03.CC)
- EC.01.01.CC Square brass elbow connector with ½" female NPT connection
- **TS.04.07.CC**  $7\frac{1}{2}$ " brass tub spout with  $\frac{1}{2}$ " female NPT connection

#### **Available Finishes**

■ Chrome

#### Codes / Standards

- Uniform Plumbing Code (UPC®)
- ASME A112.18.1/CSA B125.1
- ASSE 1016

#### Warranty

- Valve & cartridge Limited lifetime warranty
- Components Limited lifetime warranty (see full warranty for details)





# **ANTAU**3-WAY PRESSURE BALANCED VALVE & TRIM

TM.AU.310.CC

## Description

- TM.AU.310.CC Trim for 3-way pressure balanced valve
- 4 positions

#### Flow Rate

■ 5.7 gpm | 21.5 lpm | 60 psi

## Cartridge

- CE.1440.PB cartridge
- CE.1702.DR diverter

#### **Available Finishes**

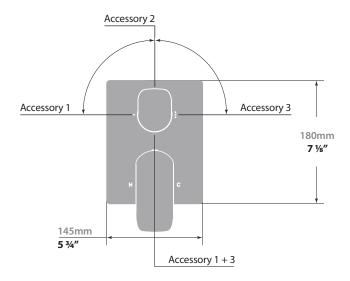
■ Chrome (CC)

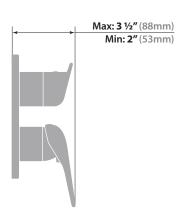
#### Codes / Standards

- Uniform Plumbing Code (UPC®)
- ASME A112.18.1/CSA B125.1
- ASSE 1016

### Warranty









#### 16" WALL ARM

## WA.01.16

## Description

- 16" wall mount shower arm with ½" female NPT connection
- Square pipe with rectangular escutcheon plate

#### **Available Finishes**


- Chrome (CC)
- Brushed Nickel (BN)
- Matte Black (MB)

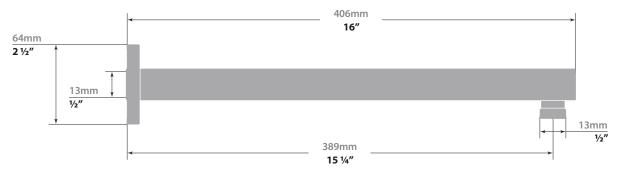
(Model Pictured: Chrome)

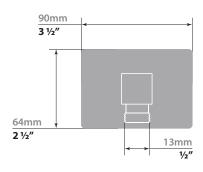
#### Codes / Standards

- Uniform Plumbing Code (UPC®)
- ASME A112.18.1/CSA B125.1

#### Warranty









## 8" x 12" RECTANGULAR SHOWER HEAD

SH.04.0812.CC

## Description

- 8" x 12 " rectangular stainless steel shower head
- Anti-limescale technology

#### Flow Rate

■ 2 gpm | 7.6 lpm | 60 psi


#### **Available Finishes**

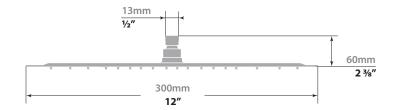
■ Chrome (CC)

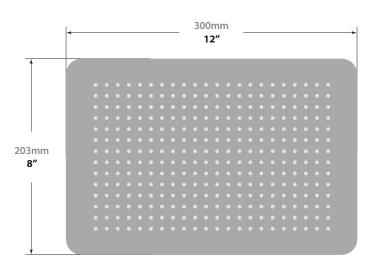
#### Codes / Standards

- Uniform Plumbing Code (UPC®)
- ASME A112.18.1/CSA B125.1

#### Warranty









# **ANTAU**

## SLIDING SHOWER BAR WITH HANDHOWER

BH.04.03.CC

#### Description

- **SB.04.27** 27½" sliding shower bar
- **HE.150** 59" hose
- HS.04.03 4-function hand shower

#### Flow Rate

■ 2 gpm | 7.6 lpm | 60 psi

#### **Available Finishes**

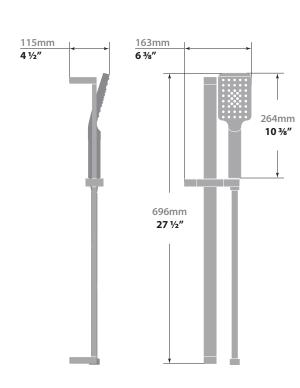
■ Chrome (CC)

#### Codes / Standards

- Uniform Plumbing Code (UPC®)
- ASME A112.18.1/CSA B125.1
- ASSE 1016

## Warranty







## SQUARE WALL SUPPLY ELBOW

EC.01.01

#### Description

■ Square brass elbow connector with ½" female NPT connection

#### **Available Finishes**

- Chrome (CC)
- Brushed Nickel (BN)
- Matte Black (MB)


(Model Pictured: Chrome)

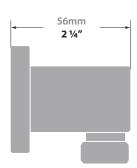
#### Codes / Standards

- Uniform Plumbing Code (UPC®)
- ASME A112.18.1/CSA B125.1

### Warranty









# ANTAU TUB SPOUT

TS.04.07.CC

## Description

■ Brass tub spout with ½" female NPT connection

#### **Available Finishes**

■ Chrome (CC)

#### Codes / Standards

- Uniform Plumbing Code (UPC®)
- ASME A112.18.1/CSA B125.1
- ASSE 1016

#### Warranty



