

ZEHN 2-WAY THERMOSTATIC SHOWER SYSTEM

SET.Z4.220.500

Components Included

- VE.220 Thermostatic valve with integrated 2-way diverter
- TM.Z4.220 Trim for 2-way thermostatic valve
- BH.09.05 27" sliding shower bar with hose and 4-function hand shower (HS.09.05)
- EC.09.01 Round brass elbow connector with ½" female NPT connection
- TS.09.07 8" brass tub spout ½" female NPT connection

Available Finishes

- Chrome (CC)
- Matte Black (MB)
- Polished Nickel (PN)
- Brushed Gold (BG)
- Chrome / Matte Black (CB)
- Stainless Steel / Matte Black (SB)
- Polished Nickel / Matte Black (PB)
- Brushed Gold / Matte Black (BGB)

(Model Pictured: Chrome)

Codes / Standards

- Uniform Plumbing Code (UPC[®])
- ASME A112.18.1/CSA B125.1
- ASSE 1016

Warranty

 Limited Lifetime Warranty against all manufacturing defects to the original consumer purchaser (see full warranty for more details)



ZEHN 2-WAY THERMOSTATIC **VALVE & TRIM WITH 4-SPOKE HANDLES**

VT.Z4.220

Description

- VE.220 1/2" thermostatic valve with 2-way diverterr
- TM.Z4.220 Trim for 2-way thermostatic valve
- 3 positions

Flow Rate

■ 6.1 gpm / 23 lpm / 60 psi

Cartridge

- CE.1401.TT cartridge
- CE.1710.DR diverter

Available Finishes

- Chrome (CC)
- Matte Black / Chrome (CB)
- Matte Black / Stainless Steel (SB)
- Polished Nickel (PN)
 Matte Black / Polished Nickel (PB) Brushed Gold (BG)
 - Matte Black / Brushed Gold (BGB)
- (Model Pictured: Chrome)

Matte Black (MB)

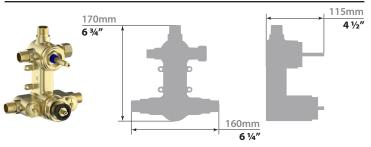
Codes / Standards

- Uniform Plumbing Code (UPC[®])
- ASME A112.18.1/CSA B125.1
- ASSE 1016

Warranty

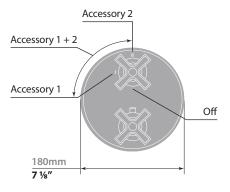
 Limited lifetime warranty (see full warranty for details)

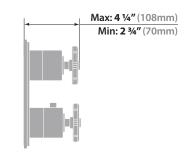
VE.220 - 2-Way Thermostatic Valve



Vogt Industries reserves the right to change the product material and specifictions without notice. Actual product may differ from pictures. For further enquiries or assistance please contact service@vogtindustries.com.









vogt SPEC SHEET

2-WAY THERMOSTATIC VALVE

VE.220

Description

- Valve with thermostatic cartridge and 2-way diverter
- ½" male NPT connections

Flow Rate

■ 6.1 gpm | 23 lpm | 60 psi

Cartridge

- CE.1401.TT cartridge
- CE.1710.DR diverter

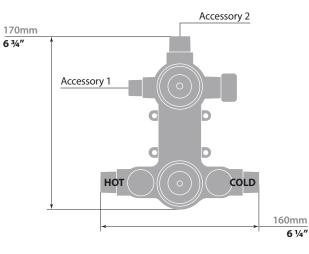
Codes / Standards

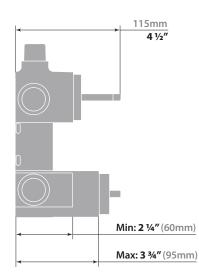
- Uniform Plumbing Code (UPC[®])
- ASME A112.18.1/CSA B125.1
- ASSE 1016

Warranty

 Limited lifetime warranty (see full warranty for more details)









ZEHN SLIDING SHOWER BAR WITH HANDSHOWER

BH.09.05

Description

- **SB.09.27** 27" sliding shower bar
- HE.150 59" hose
- HS.09.05 4-function hand shower

Flow Rate

■ 2.0 gpm / 7.6 lpm / 60 psi

Available Finishes

- Chrome (CC)
- Matte Black (MB)
- Polished Nickel (PN)
- Brushed Gold (BG)
- Chrome / Matte Black (CB)
- Stainless Steel / Matte Black (SB)
- Polished Nickel / Matte Black (PB)
- Brushed Gold / Matte Black (BGB)

(Model Pictured: Chrome)

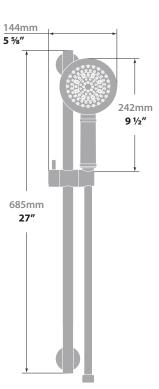
Codes / Standards

- Uniform Plumbing Code (UPC[®])
- ASME A112.18.1/CSA B125.1
- ASSE 1016

Warranty

 Limited lifetime warranty (see full warranty for details)







ROUND WALL SUPPLY ELBOW

EC.09.01

Description

Round brass elbow connector with ½" female NPT connection

Available Finishes

- Chrome (CC)
- Matte Black (MB)
- Polished Nickel (PN)
- Brushed Gold (BG)
- Chrome / Matte Black (CB)
- Stainless Steel / Matte Black (SB)
- Polished Nickel / Matte Black (PB)
- Brushed Gold / Matte Black (BGB)

(Model Pictured: Chrome)

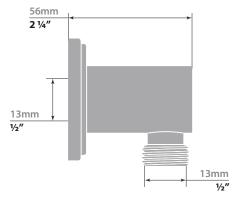
Codes / Standards

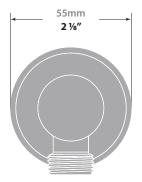
- Uniform Plumbing Code (UPC[®])
- ASME A112.18.1/CSA B125.1

Warranty

 Limited lifetime warranty (see full warranty for details)









ZEHN TUB SPOUT

TS.09.07

Description

 Brass tub spout with ½" female NPT connection

Available Finishes

- Chrome (CC)
- Matte Black (MB)
- Polished Nickel (PN)
- Brushed Gold (BG)
- Chrome / Matte Black (CB)
- Stainless Steel / Matte Black (SB)
- Polished Nickel / Matte Black (PB)
- Brushed Gold / Matte Black (BGB)

(Model Pictured: Chrome)

Codes / Standards

- Uniform Plumbing Code (UPC[®])
- ASME A112.18.1/CSA B125.1
- ASSE 1016

 Warranty

 • Limited lifetime warranty

 (see full warranty for details)

 $\frac{13mm}{12m'}$
 $\frac{13mm}{12m'}$
 $\frac{169mm}{6\%'}$

