

# LUSTEN 2-WAY THERMOSTATIC SHOWER SYSTEM

SET.LN.220.500

## Components Included

- **VE.220** Thermostatic valve with integrated 2-way diverter
- TM.LN.220 Trim for 2-way thermostatic valve
- BH.05.03 31" sliding shower bar with hose and 4 function hand shower (HS.04.03.CC)
- EC.02.01 Round brass elbow connector with ½" female NPT connection
- TS.05.07 7½" brass tub spout with ½" female NPT connection

## **Available Finishes**

- Chrome (CC)
- Glossy White / Chrome (CW)

(Model Pictured: Chrome)

## Codes / Standards

- Uniform Plumbing Code (UPC®)
- ASME A112.18.1/CSA B125.1
- ASSE 1016

## Warranty

- Valve & cartridge Limited lifetime warranty
- Components Limited lifetime warranty (see full warranty for details)





## 2-WAY THERMOSTATIC VALVE

## VE.220

## Description

- Valve with thermostatic cartridge and 2-way diverter
- ½" male NPT connections

## Flow Rate

■ 6.1 gpm | 23 lpm | 60 psi

## Cartridge

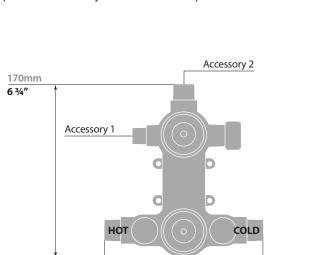
- CE.1401.TT cartridge
- CE.1710.DR diverter

## Codes / Standards

- Uniform Plumbing Code (UPC®)
- ASME A112.18.1/CSA B125.1
- ASSE 1016

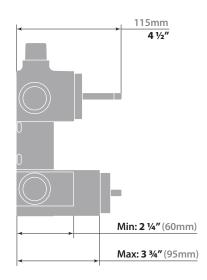
## Warranty

 Limited lifetime warranty (see full warranty for more details)



160mm 6 1/4"







# LUSTEN 2-WAY THERMOSTATIC VALVE & TRIM

VT.LN.220

## Description

- VE.220 ½" thermostatic valve with 2-way diverter
- TM.LN.220 Trim for 2-way thermostatic valve
- 3 positions

## Flow Rate

■ 6.2 gpm | 23 lpm | 60 psi

## Cartridge

- CE.1401.TT cartridge
- CE.1710.DR diverter

#### **Available Finishes**

- Chrome (CC)
- Glossy White / Chrome (CW)

(Model Pictured: Chrome)

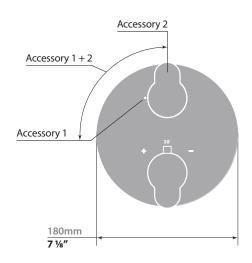
## Codes / Standards

- Uniform Plumbing Code (UPC®)
- ASME A112.18.1/CSA B125.1
- ASSE 1016

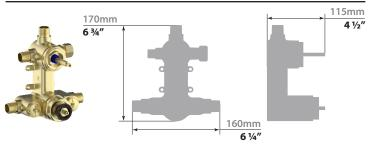
## Warranty

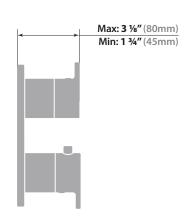
 Limited lifetime warranty (see full warranty for details)





## VE.220 - 2-Way Thermostatic Valve







## **LUSTEN**

## SLIDING SHOWER BAR WITH HANDSHOWER

BH.05.03

## Description

- **SB.05.31** 31" sliding shower bar
- **HE.150** 59" hose
- HS.04.03 4-function hand shower

## Flow Rate

■ 2 gpm | 7.6 lpm | 60 psi

## **Available Finishes**

- Chrome (CC)
- Chrome / Glossy White (CW)

(Model Pictured: Chrome)

## Codes / Standards

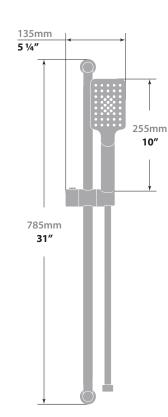
- Uniform Plumbing Code (UPC®)
- ASME A112.18.1/CSA B125.1
- ASSE 1016

## Warranty

 Limited lifetime warranty (see full warranty for details)









## ROUND WALL SUPPLY ELBOW

EC.02.01

## Description

■ Round brass elbow connector with ½" female NPT connection

## **Available Finishes**

- Chrome (CC)
- Brushed Nickel (BN)
- Glossy White / Chrome (CW)
- Matte Black (MB)

(Model Pictured: Chrome)

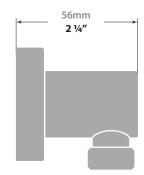
## Codes / Standards

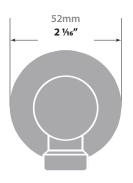
- Uniform Plumbing Code (UPC®)
- ASME A112.18.1/CSA B125.1

## Warranty

Limited lifetime warranty (see full warranty for details)









## **LUSTEN**TUB SPOUT

TS.05.07

## Description

■ Brass tub spout with ½" female NPT connection

## **Available Finishes**

- Chrome (CC)
- Chrome / Glossy White (CW)

(Model Pictured: Chrome)

## Codes / Standards

- Uniform Plumbing Code (UPC®)
- ASME A112.18.1/CSA B125.1
- ASSE 1016

## Warranty

 Limited lifetime warranty (see full warranty for details)



