

KAPFENBERG2-WAY THERMOSTATIC SHOWER SYSTEM

SET.KG.220.244

Components Included

- **VE.220** Thermostatic valve with integrated 2-way diverter
- TM.KG.220 Trim for 2-way thermostatic valve
- SH.01.1616 16" square stainless steel shower head
- CA.03.04 4" ceiling mount shower arm with ½" female NPT connection
- BH.01.03 31½" sliding shower bar with hose and 4-function hand shower (HS.04.03)
- **EC.01.01** Square brass elbow connector with ½" female NPT connection

Available Finishes

■ Chrome (CC)

Codes / Standards

- Uniform Plumbing Code (UPC®)
- ASME A112.18.1/CSA B125.1
- ASSE 1016

Warranty





KAPFENBERG2-WAY THERMOSTATIC VALVE & TRIM

VT.KG.220

Description

- VE.220 ½" thermostatic valve with 2-way diverter
- TM.KG.220 Trim for 2-way thermostatic valve
- 3 positions

Flow Rate

■ 6.1 gpm | 23 lpm | 60 psi

Cartridge

- CE.1401.TT cartridge
- CE.1710.DR diverter

Available Finishes

- Chrome (CC)
- Brushed Nickel (BN)
- Matte Black (MB)

(Model Pictured: Chrome)

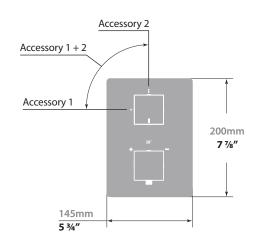
Codes / Standards

- Uniform Plumbing Code (UPC®)
- ASME A112.18.1/CSA B125.1
- ASSE 1016

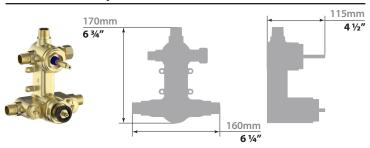
Warranty

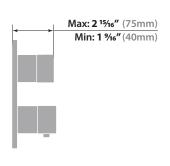
 Limited lifetime warranty (see full warranty for details)





VE.220 - 2-Way Thermostatic Valve







2-WAY THERMOSTATIC VALVE

VE.220

Description

- Valve with thermostatic cartridge and 2-way diverter
- ½" male NPT connections

Flow Rate

■ 6.1 gpm | 23 lpm | 60 psi

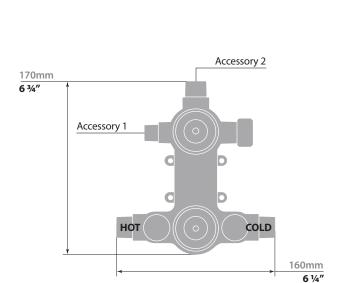
Cartridge

- CE.1401.TT cartridge
- CE.1710.DR diverter

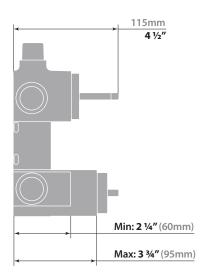
Codes / Standards

- Uniform Plumbing Code (UPC®)
- ASME A112.18.1/CSA B125.1
- ASSE 1016

Warranty









4" CEILING ARM

CA.03.04

Description

- 4" ceiling-mount shower arm with
- ½" female NPT connection
- Square pipe with rectangular plate

Available Finishes

- Chrome (CC)
- Chrome / Glossy White (CW)
- Matte Black (MB)

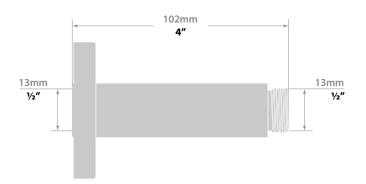
(Model Pictured: Chrome)

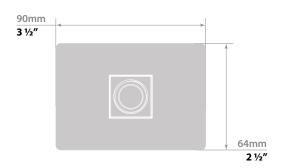
Codes / Standards

- Uniform Plumbing Code (UPC®)
- ASME A112.18.1/CSA B125.1

Warranty









16" SQUARE SHOWER HEAD

SH.01.1616

Description

- 16" square stainless steel shower head
- Anti-limescale technology

Flow Rate

■ 2.2 gpm | 8.3 lpm | 60 psi


Available Finishes

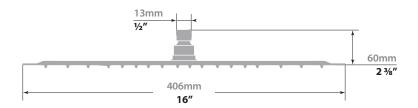
■ Chrome (CC)

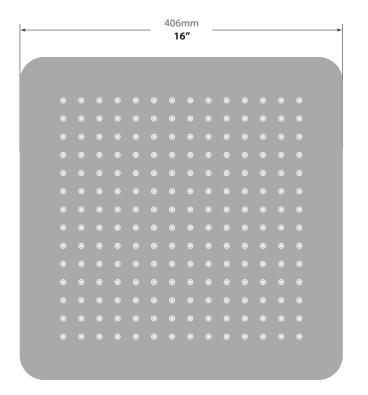
Codes / Standards

- Uniform Plumbing Code (UPC®)
- ASME A112.18.1/CSA B125.1

Warranty









KAPFENBERG

SLIDING SHOWER BAR WITH HANDSHOWER

BH.01.03

Description

- **SB.01.31** 31 1/2" sliding shower bar
- **HE.150** 59" hose
- HS.04.03 4-function hand shower

Flow Rate

■ 2 gpm | 7.6 lpm | 60 psi

Available Finishes


- Chrome (CC)
- Brushed Nickel (BN)
- Matte Black (MB)

(Model Pictured: Chrome)

Codes / Standards

- Uniform Plumbing Code (UPC®)
- ASME A112.18.1/CSA B125.1
- ASSE 1016

Warranty





SQUARE WALL SUPPLY ELBOW

EC.01.01

Description

■ Square brass elbow connector with ½" female NPT connection

Available Finishes

- Chrome (CC)
- Brushed Nickel (BN)
- Matte Black (MB)

(Model Pictured: Chrome)

Codes / Standards

- Uniform Plumbing Code (UPC®)
- ASME A112.18.1/CSA B125.1

Warranty



